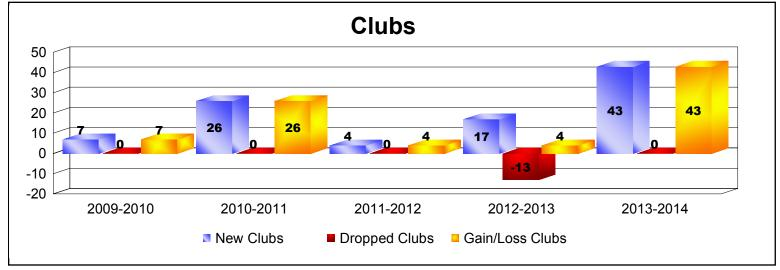
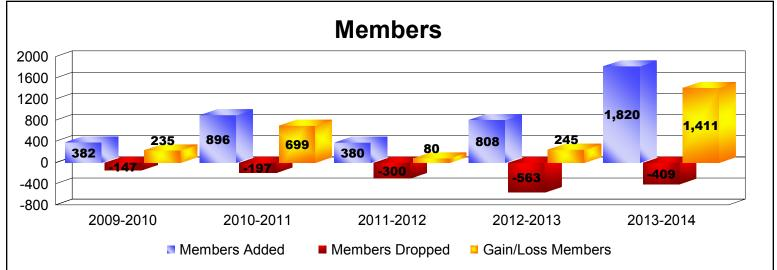
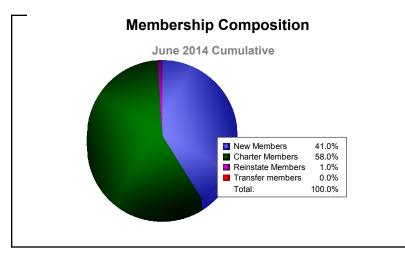
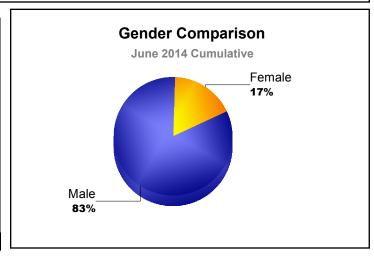
District 325B1 As of June 2014 Cumulative

Year	New Clubs	Dropped Clubs	Gain/ Loss Clubs	New Members	Charter Members	Reinstate Members	Transfer Members	Total Member Added	Total Members Dropped	Gain/ Loss Members
2009-2010	7	0	7	213	152	16	1	382	-147	235
2010-2011	26	0	26	242	644	10	0	896	-197	699
2011-2012	4	0	4	234	125	16	5	380	-300	80
2012-2013	17	-13	4	337	452	15	4	808	-563	245
2013-2014	43	0	43	746	1056	18	0	1820	-409	1411
Average	19	-3	17	354	486	15	2	857	-323	534









MBR0065 Page 1 of 1 9/2/2014 12:31:36PM